Investor Presentation

Q1-FY2022



Cautionary statement



This presentation does not constitute an offer to buy or sell or a solicitation of an offer to buy or sell any securities of Dollarama Inc. and does not constitute or form part of, and under no circumstances is to be construed as, an offering document, such as an offering memorandum, or an advertisement for an offer to buy or sell any securities of Dollarama Inc.

Forward-Looking Information

This presentation contains forward-looking information about results, levels of activity, performance, goals or achievements of Dollarama and Dollarcity or other future events or developments that may affect Dollarama and Dollarcity which are based on information currently available to management and estimates and assumptions that management believes are appropriate and reasonable in the circumstances. However, there can be no assurance that such estimates and assumptions will prove to be correct. Many factors could cause actual results, levels of activity, performance, goals or achievements or other future events or developments to differ materially from those expressed or implied by the forward-looking information contained herein including, without limitation, the risk factors described in Dollarama's Annual Management Discussion and Analysis (MD&A) dated March 31, 2021 filed with Canadian securities regulators and available on SEDAR at www.sedar.com. The forward-looking information contained in this presentation represents management's expectations as at June 9, 2021, and, accordingly, is subject to change after such date. Except as may be required by law, management has no intention and undertakes no obligation to update or revise any forward-looking information.

COVID-19

On March 11, 2020, the World Health Organization declared the rapidly spreading coronavirus disease (COVID-19) outbreak a pandemic. Subsequently, all of the jurisdictions in which Dollarama operates imposed strict measures in an attempt to slow down the transmission of the virus in its first wave in the spring of 2020, again starting in December 2020 as Canada experienced a resurgence in COVID-19 infections brought on by a second wave and once more starting in April 2021 as variants were spreading quickly and as Canada faced and continues to face a serious third wave. These measures included travel restrictions, self-isolation measures and stay-at-home orders, temporary closures of non-essential services and businesses, temporary bans on the sale of non-essential items, curfews, in-store capacity limits and other physical distancing requirements. Similar measures have been taken in the countries of operation of Dollarcity. Dollarama has been recognized as an essential business in Canada, and Dollarcity received the same recognition in El Salvador, Guatemala and Colombia.

From the outset of the COVID-19 outbreak, Dollarama implemented mitigation strategies, contingency plans and several preventative measures to protect the health and safety of its employees and customers. Also, Dollarama is continuously monitoring the impact of the pandemic on its local and global supply chains and its operations in Canada and Latin America. Measures adopted by Dollarama in response to COVID-19 as well as measures implemented by different levels of governments, which continue to evolve to this date, and their impact on operations, operating costs, customer traffic and labour productivity and availability could materially adversely affect financial results for so long as such measures remain in place.

In recent weeks, Canadian provinces have started to announce phased reopening plans ahead of the summer, based on ongoing progress of vaccination rates and improvements of key public health and health care indicators. Although vaccination campaigns are well underway, it remains difficult to reliably estimate the duration, severity and extent of public health and economic impacts of the COVID-19 pandemic on the operations and financial results of Dollarama, both in the short term and in the long term. Another resurgence of COVID-19 infections across Canada and Latin America could force governments to reverse reopening plans.

Cautionary statement



Presentation of Financial Information

All amounts are expressed in Canadian dollars, unless otherwise indicated. Certain values used in this presentation are for illustration purposes only and are based on various factors that may or may not materialize, including past performance metrics that may not be indicative of future performance.

Credit Ratings

A rating is not a recommendation to buy, sell or hold investments, and may be subject to revision or withdrawal at any time by the relevant rating agency.

Market and Industry Data

This presentation contains market and industry data sourced from a combination of internal company surveys, third party information, including third party websites, and estimates of management. While those sources are believed to be reliable, they have not been independently verified, and management has no assurance that the information contained in third party websites is current and up-to-date. While management is not aware of any misstatements regarding the market and industry data presented herein, such data involves risks and uncertainties and is subject to change based on various factors. Unless otherwise indicated, the data contained in this presentation is stated as at June 9, 2021.

Non-GAAP Measures

This presentation refers to certain non-GAAP measures. These measures do not have a standardized meaning prescribed by GAAP and are therefore unlikely to be comparable to similar measures presented by other issuers. Consequently, they should not be considered in isolation or as a substitute for financial performance measures calculated in accordance with GAAP. Refer to the section entitled "Selected Consolidated Financial Information" of Dollarama's MD&A dated June 9, 2021 for a reconciliation of those non-GAAP measures to the most directly comparable GAAP measures.

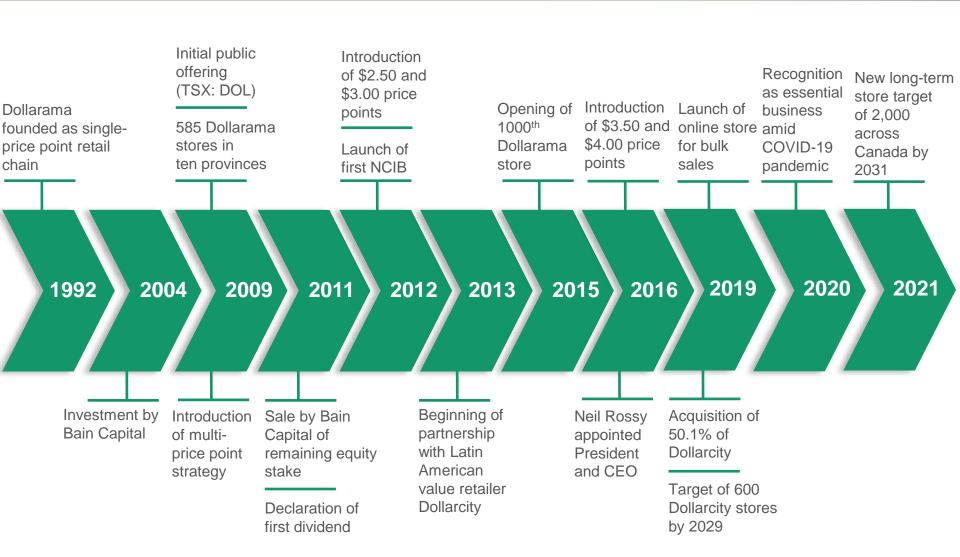






Dollarama through the years

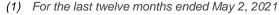




Dollarama today



- Largest and only national dollar store chain in Canada
 - 1,368 corporate-operated stores
 - Avg. of 10,336 sq. ft. per store
 - Avg. store annual sales of \$3.1 million
- Strong value proposition at select fixed price points up to \$4
 - Broad assortment of everyday goods
 - ~50% of merchandise sourced directly
 - ~75% of sales from products priced above \$1.25
- Robust financial performance⁽¹⁾
 - LTM sales: \$4.14B
 - LTM⁽²⁾ EBITDA: \$1,165M (28.2% of sales)



(2) Inclusive of direct costs related to COVID-19 measures implemented for the last twelve months ended May 2, 2021 (approximately \$87.3 million)



A simple, growth-oriented business model



We build

on our growing
store network
and our
low-cost direct
sourcing platform

We focus

on delivering compelling value to our customers

We solidify

our brand reputation and deliver superior financial results

Backed by seasoned team and disciplined execution



Competitive Advantages



Direct sourcing expertise



- Longstanding relationships with low-cost supplier network:
 - Overseas direct sourcing program initiated in 1992
 - Well-diversified base of established suppliers

 ~50% merchandise sourced directly from over 25 countries (primarily China)

- Benefits of direct sourcing:
 - Creates different, more compelling product selection
 - Reduces costs associated with intermediaries
 - Increases bargaining power with suppliers
 - Provides cost flexibility to help control inflation and currency fluctuations



Large network with over 1,350 stores across Canada

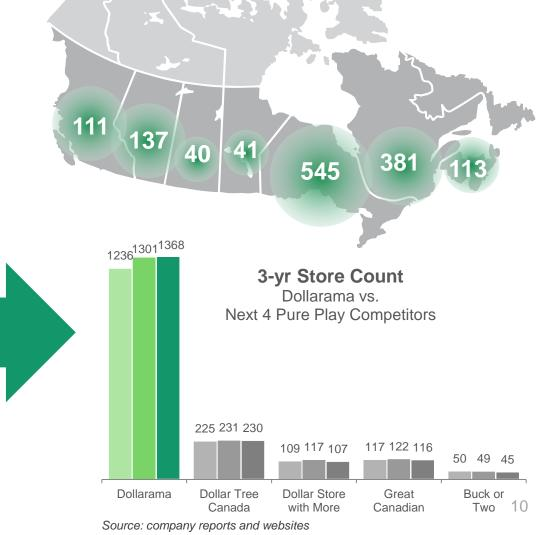


Only dollar store chain with a significant presence in **all ten provinces**

~2.7x more stores

than 4 largest pure play competitors combined

~5.9x larger than next largest pure play competitor



Compelling product offering



Broad assortment of products across 20+ departments at compelling value

Mix of store brands and name brands

Multiple fixed price points



Offering convenience and value



Strong brand recognition and reputation for delivering value

Unrivaled presence across Canada in convenient locations

Destination store appealing to broad customer base

Consistent in-store shopping experience

Recognition as essential business amid COVID-19 pandemic





Growth Strategies



Strategies for driving growth and creating value



- Grow store network in Canada in a disciplined manner
 - New long-term target of 2,000 Dollarama stores by 2031
 - Leverage strengths to stimulate sales
 - Maintain low-cost operating model
- Develop second growth platform in Latin America
 - Acquisition of 50.1% interest in Dollarcity in Q3-FY2020
 - Target of 600 Dollarcity stores by 2029 in the initial 3 countries
 - Entered the Peruvian market in May 2021



Significant potential for additional growth in Canada



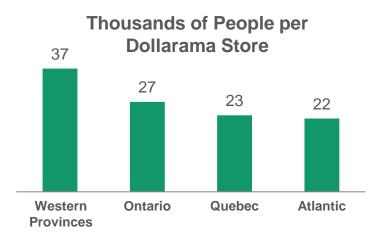
Average of 70 net new stores per year over last 10 fiscal years

Eastern Canadian market not saturated

Dollarama underpenetrated in Ontario and Western Canada

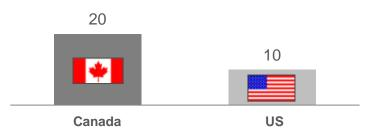
Canadian market underpenetrated relative to US dollar store segment

(subject to notable differences in business models)



Source: Statistics Canada; Q1-FY22 store count

Thousands of People per Dollar Store (5 chains combined)



Canada: Dollarama, Buck or Two, Dollar Store with More, Dollar Tree Canada, Great Canadian

US: Dollar General, Dollar Tree, Family Dollar, Fred's, 99c only 15

Source: Census data and company websites

Disciplined approach to growth





 \$650K in leasehold improvements, fixtures and inventory net of tenant allowance for new Dollarama store



Quick sales ramp-up

- Average sales ramp-up to \$2.4M within 2 years
- Rapid payback of approximately 2 years



Low maintenance capex

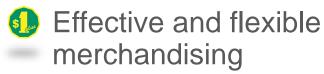
Strong profitability, low capital intensity and high ROI





Leverage strengths to stimulate Dollarama sales



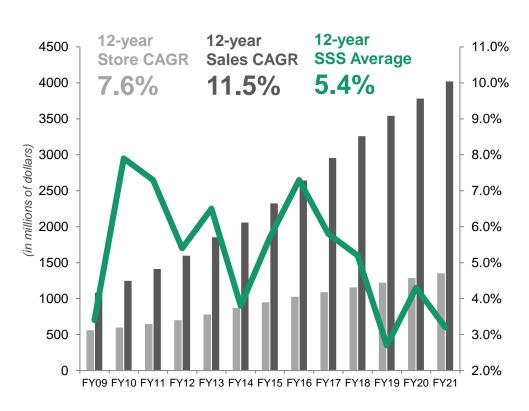


- Refresh 25-30% of merchandise every year
- Zonogram by department (vs. fixed planogram)
- No loss leaders

Multiple fixed price points

- Introduction of new price points in 2009, 2012 & 2016
- \$3.50 & \$4.00 price points introduced on August 1st, 2016 (first day of Q3-FY2017)

Industry leading same-store sales



Maintain low-cost operating model



- Continuous in-store productivity improvements
 - POS systems
 - Kronos advanced scheduling
 - NCR point of sale terminals
 - WIFI and mobile-driven projects
 - LED retrofits
 - Security cameras
 - Self-checkouts

- Efficient supply chain
 - DC, warehouse and transportation logistics
- Lean overhead operations



Dollarcity transaction overview





- Final purchase price of US\$92.7M¹; upfront payment of US\$40M in Q3-FY20, balance of US\$52.7M paid in Q3-FY21
- Immediately accretive to DOL EPS (+CA\$0.03 per share in F2020²)
- Investment reported based on equity method



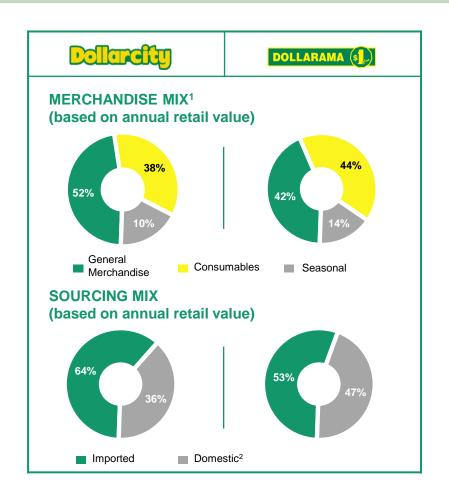
- Creates compelling second growth platform, in complement to Canadian growth strategy
- Proven business model with 7 years of success creating a 'localized' DOL
- Strong local partners committed as long-term operators





Dollarcity, a 'localized' Dollarama





	Dollarefty	DOLLARAMA (1)
(As at respective year ends)	Dec. 31, 2020 ³	Jan. 31, 2021
NUMBER OF STORES	264	1,356
SALES	CA\$470 million (US\$351 million)	CA\$4,026 million
PRICE POINT RANGE ⁴	US\$0.69-\$3.00 or equivalents in local currencies	CA\$0.82-\$4.00
NET NEW STORE INVESTMENT	CA\$730,000 (US\$545,000)	CA\$650,000

- Strong execution in store network growth
- Sales performance comparable to DOL
- Successful in adapting DOL business model to LATAM markets and consumers
- Rapid new store payback period

⁽¹⁾ Merchandise mix categories may differ slightly between DOL and Dollarcity.

⁽²⁾ For DOL, domestic refers to merchandise purchased in North America. For Dollarcity, domestic refers to merchandise purchased in the countries where the company operates stores.

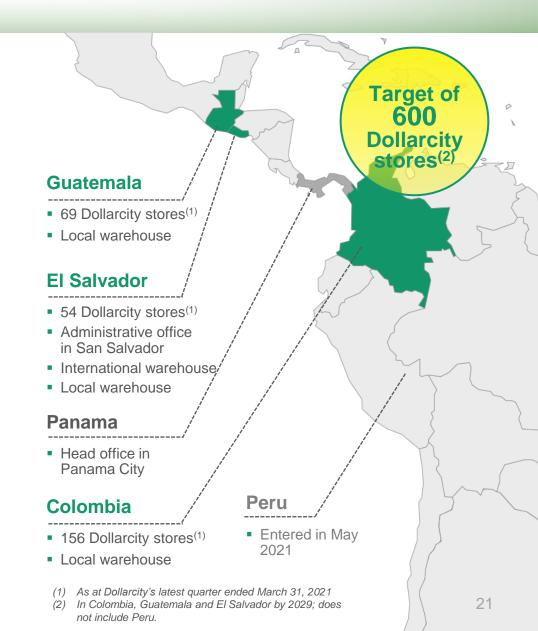
⁽³⁾ US\$ amounts converted to CA\$ using a USD/CAD average exchange rate of 1.34 for the year ended December 31, 2020.

⁽⁴⁾ Dollarcity price points include value-added tax. New price points up to the equivalent of US\$4.00 in local currency were introduced in Colombia during the 4th quarter of 2020.

Dollarcity's growth trajectory



- 'Localized' Dollarama concept initially tested and established in El Salvador and Guatemala
- Since 2017, network expansion has been mainly focused on Colombia, a compelling retail market with significant growth opportunities
- Entered Peru in May 2021
- Recognition as essential business amid COVID-19 pandemic
- Target of 600 Dollarcity stores in Colombia, Guatemala and El Salvador by 2029
 - Majority of store network growth will be focused in Colombia
 - Does not include Peru
 - 279 stores as at March 31, 2021





Dollarama Financial Metrics



Robust financial performance



(' 'II'	FIRST QUARTER ENDED			Y-O-Y	FISCAL YEAR ENDED				Y-O-Y	
(in millions of dollars, except per share amounts)	MAY 2, 2021 ⁽¹⁾		MAY 3, 2020 ⁽¹⁾		GROWTH	JAN. 31, 2021 ⁽²⁾		FEB. 2, 2020 ⁽³⁾		GROWTH
Sales	\$954	% OF SALES	\$845	% OF SALES	13.0%	\$4,026	% OF SALES	\$3,787	% OF SALES	6.3%
Gross Margin	\$403	42.3%	\$349	41.3%	15.6%	\$1,765	43.8%	\$1,652	43.6%	6.8%
SG&A	\$159	16.6%	\$138	16.3%	15.3%	\$654	16.2%	\$552	14.6%	18.5%
Equity Pick-Up (Dollarcity)	\$3	0.4%	\$2	0.3%	43.3%	\$20	0.5%	\$10	0.3%	91.5%
EBITDA	\$248	26.0%	\$214	25.3%	16.1%	\$1,131	28.1%	\$1,111	29.3%	1.8%
Operating Income	\$177	18.5%	\$150	17.7%	18.1%	\$861	21.4%	\$868	22.9%	(0.8%)
Net Earnings	\$114	11.9%	\$86	10.2%	31.9%	\$564	14.0%	\$564	14.9%	0.1%
EPS	\$0.37		\$0.28		32.1%	\$1.81		\$1.78		1.7%
Adj. Net Debt / LTM EBITDA ⁽⁴⁾	2.82x		2.94x			2.68x		2.97x		

^{(1) ~ \$18.3}M of direct costs were incurred in Q1-FY22 in connection with COVID-19 (Q1-FY21: ~ \$15.0M)

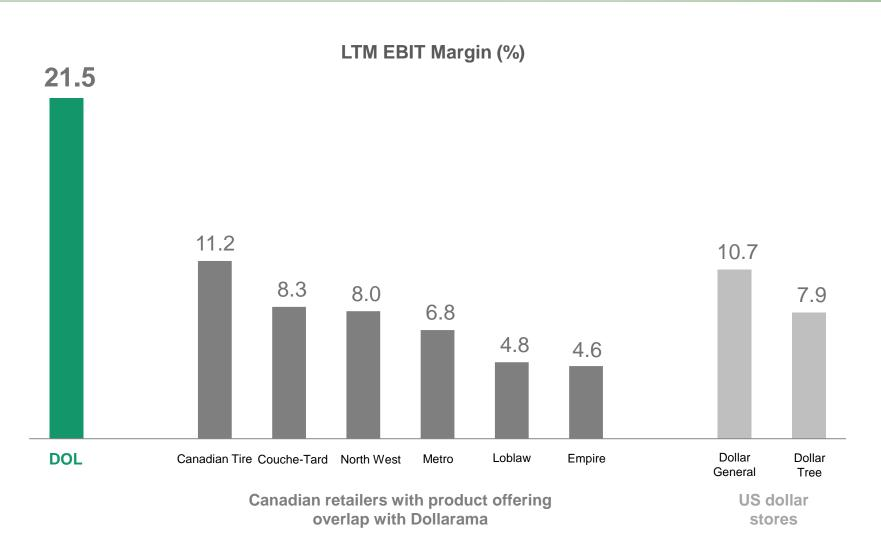
^{(2) ~ \$84.0}M of direct costs were incurred in FY21 in connection with COVID-19 (~ \$81.1M included in SG&A)

⁽³⁾ Only includes ~ 4.5 months of equity pick-up for Dollarcity as the acquisition was closed on August 15, 2019

^{(4) (}Total net debt + total lease liabilities) / LTM EBITDA

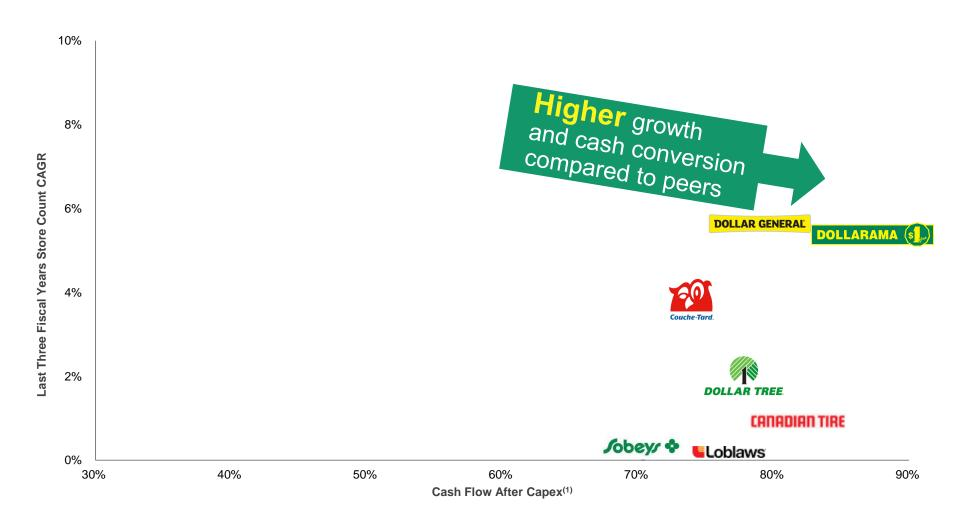
Balanced approach to operating margin





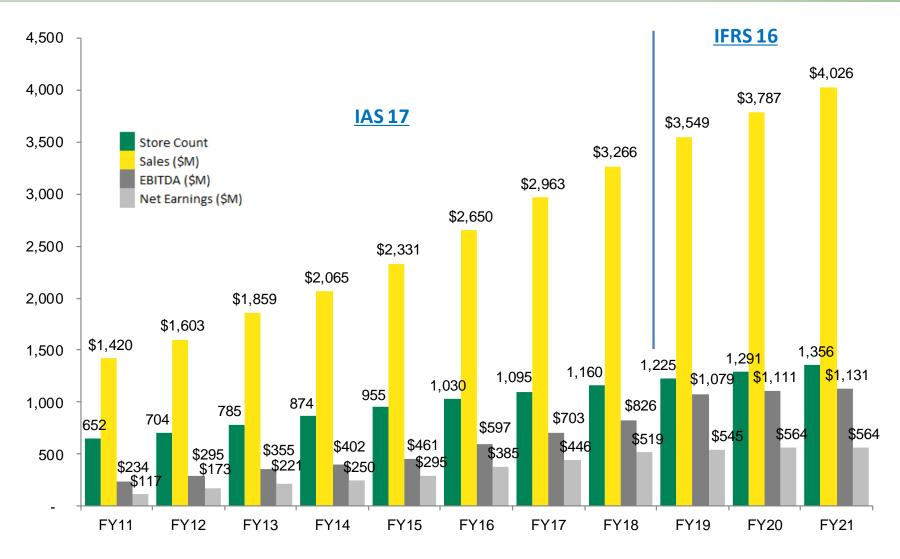
Strong organic growth with low capital requirements





Strong key metrics growth since IPO



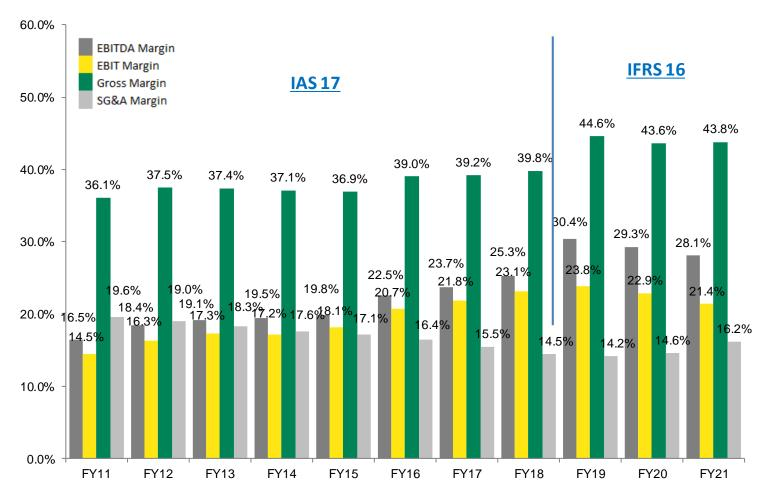


Continuous margin improvement since IPO





Variable cost structure allows for scaling benefits with top line growth

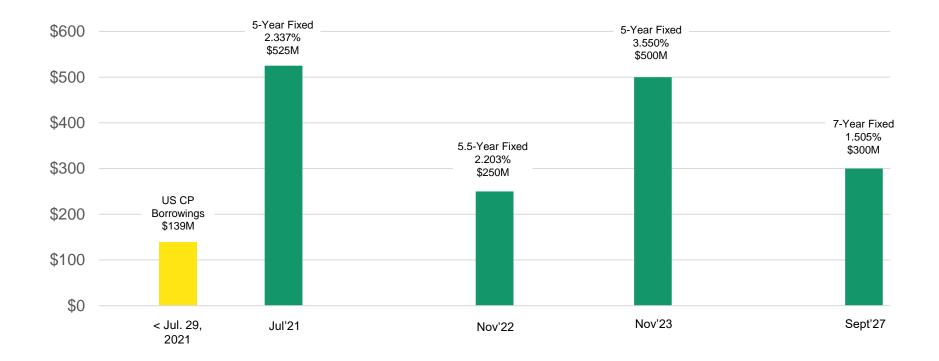


FY21 metrics reflect incremental direct costs related to COVID-19 (~\$2.9M in Gross Margin, ~\$81.1M in SG&A, ~\$84.0M in EBITDA and EBIT)

Debt structure as at Q1-FY2022



- 92% fixed rate debt, 8% floating rate debt
- \$710M available liquidity (\$49M cash + \$661M undrawn and available under credit facility) (1,2)
- ~2.35% weighted average cost of debt
- ~2.15 years weighted average time to maturity



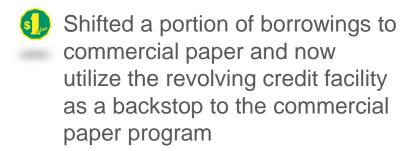
⁽¹⁾ Excludes letters of credit (approximately \$0.8M)

⁽²⁾ The undrawn portion of the credit facility is partly used to backstop the US CP borrowings (\$139M)

U.S. Commercial Paper Program & Credit Facilities



Issuer:	Dollarama Inc Bloomberg Ticker ("DOL")	
Guarantors:	Dollarama L.P. and Dollarama GP Inc., both wholly-owned subsidiaries of the Issuer	
Securities:	Commercial Paper Notes	
Program Ratings:	S&P: A-2 / Moody's: P-2	
Long-Term Ratings:	S&P: BBB / Moody's: Baa2 / DBRS: BBB	
Program Size:	Up to US \$500 million	
Maturities:	Overnight to 397 days (target 1 week to 90 days)	

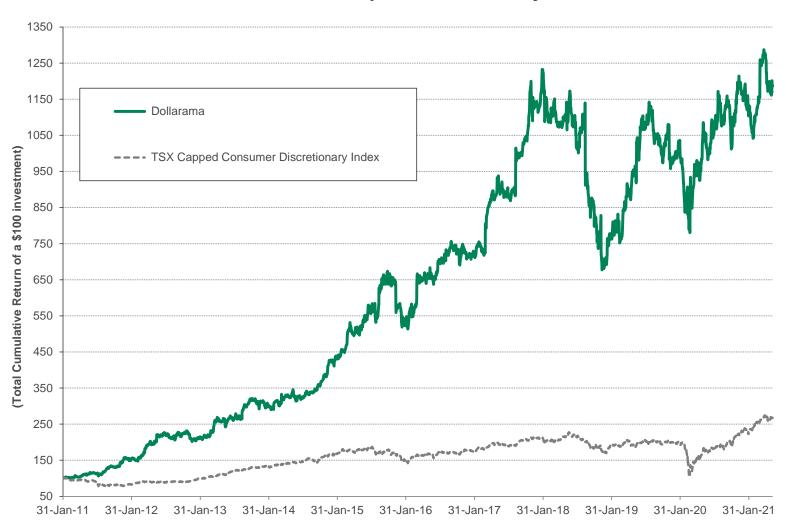


- Credit Facilities
 - CDN \$800 million committed
 - Syndicate of six Canadian and two international financial institutions
 - Same day draw capabilities up to U.S. \$300 million
 - Ability to draw in both Canadian and U.S. dollars
 - Different maturity dates including a tranche maturing on September 27, 2024 (extended annually)

Total shareholder return



Performance Graph Since January 31, 2011



Disciplined execution of our growth plan



- Disciplined execution of our Canadian growth plan
 - New long-term target of 2,000 stores in Canada by 2031
 - Maintain payback period of approximately 2 years
 - Sustain attractive same-store sales growth
 - Maintain balanced operating margins
- Development of our LATAM growth platform
 - Target of 600 stores in initial three countries by 2029
 - Entered Peru in May 2021
 - Continue implementation of various operational initiatives

- Create value for all stakeholders
 - Comfort zone between 2.75x 3.00x adjusted net debt to EBITDA allows for significant return of capital to shareholders through share repurchases & dividends

ESG



Dollarama's ESG framework



PRIORITY AREAS

OUR PEOPLE

- Talent attraction, development and retention
- Health and safety
- Fair labour practices
- Diversity and inclusion

OUR PRODUCTS

- Product safety and quality
- Product packaging and lifecycle management
- Customer service

OUR SUPPLY CHAIN

- Responsible sourcing
- Fair labour practices
- Human rights

OUR OPERATIONS

- Climate change
- Energy management
- Recycling and waste management
- Data security and customer privacy

ALIGNMENT WITH SUSTAINABILITY ACCOUNTING STANDARDS BOARD (SASB)

In our 2021 ESG Report, we provide a comprehensive overview of our approach to ESG issues, which are both relevant to our business and our stakeholders, and we have aligned our reporting with the SASB Standards relevant to our industry sectors.

Since the publication of our 2019 ESG Report, we have continued to improve data collection, set actionable goals and enhance our ESG disclosure. Annual enterprise risk assessments and ongoing stakeholder engagement continue to inform this journey.

ESG priorities overview



NEW GOALS AND INITIATIVES



OUR PEOPLE

- Complete roll-out of GPS training in stores in 2021
- Develop and launch training application program for store associates by 2022
- Reduce frequency and severity of lost-time injuries
- Maintain 30% female gender diversity on Board of Directors
- Launch revamped and more comprehensive Code of Conduct and Ethics applicable to directors, management and all employees in 2022



OUR PRODUCTS

- Eliminate risk of short-chain chlorinated paraffins (SCCPs) presence in plastic products by requiring that manufacturers adopt alternative materials and techniques when possible
- Align Dollarama and Dollarcity compliance programs so that products systematically satisfy requirements in all distribution markets
- Implement additional targeted product testing programs in line with Health Canada's ongoing consumer product surveillance
- Ensure that all private-label product packaging made of recyclable materials is clearly labelled³

ESG priorities overview



NEW GOALS AND INITIATIVES (CON'T)



OUR SUPPLY CHAIN

- Roll out Vendor Code to Dollarcity direct suppliers by 2023 (in line with Dollarama's new Vendor Code of Conduct launched in April 2021)
- Continue roll-out of Social Audit Program developed in 2019, which was interrupted in 2020 due to COVID-19
- Ensure that required Tier 1 manufacturers are the subject of accredited social audits at minimum every three years
- Enhance disclosure on Tier 1 manufacturer social audit performance



OUR OPERATIONS

- Enhance visibility and measurement capability of Scope 3 emissions
- Develop TCFD alignment roadmap
- Retrofit all store light fixtures and exterior neon signage to LED lighting
- Upgrade in-store energy management systems across the network to increase energy efficiency
- Upgrade energy management systems in landlord-controlled stores

Thank you



A seasoned board and management team



BOARD OF DIRECTORS

Stephen Gunn

Chair of the Board Corporate Director

Joshua Bekenstein

Managing Director
Bain Capital Partners

Gregory David

Chief Executive Officer GRI Capital

Elisa D. Garcia

Chief Legal Officer Macy's

Kristin W. Mugford

Senior Lecturer Harvard Business School **Nicholas Nomicos**

Managing Director
Nonantum Capital Partners

Neil Rossy

President & Chief Executive Officer Dollarama

Samira Sakhia

President & Chief Operating Officer
Knight Therapeutics

Huw Thomas, FCPA, FCA Corporate Director

OFFICERS

Neil Rossy

President & Chief Executive Officer

J.P. Towner

Chief Financial Officer

Johanne Choinière

Chief Operating Officer

Nicolas Hien

Chief Information Officer

Geoffrey Robillard

Senior Vice President Import Division

Josée Kouri

Senior Vice-President, Legal Affairs & Corporate Secretary